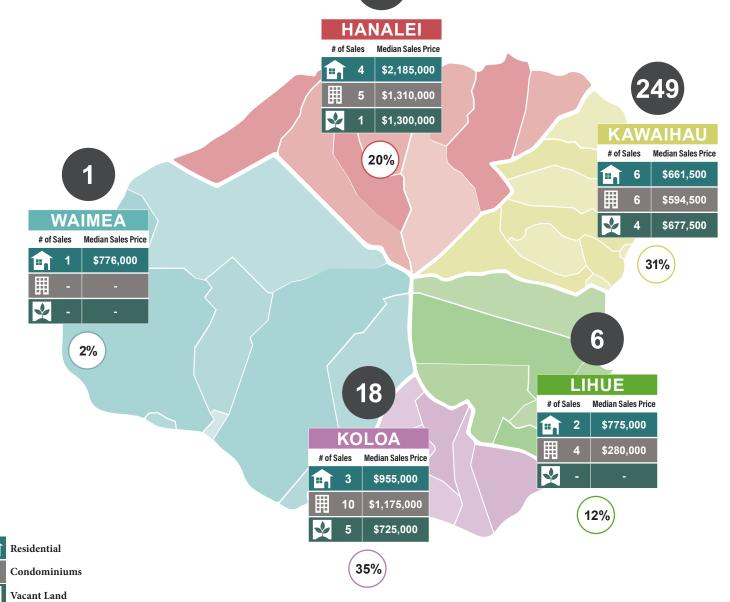
KAUAI REAL ESTATE REPORT

Fidelity National Title & ESCROW OF HAWAII

KAUAI JANUARY 2022 YTD VS. JANIJARY 2022 YTD

JANUARY 2023 YTD VS. JANUARY 2022 YTD





*Source: Kauai Board of Realtors. Information deemed reliable, but not guaranteed.

		% OF CLOSINGS	# OF UNITS RECORDED		MEDIAN PRICE			
	HOMES	31%	16	•	-69%	\$809,500	•	-14%
	CONDO	49%	25	•	-4%	\$764,950		56%
*	LAND	20%	10	•	-47%	\$702,500	•	-3%

% of Closed Sales by Districts through January 31, 2023

Number of Recorded transactions from January 1, 2023 - January 31, 2023

YTD NUMBE	R OF UNITS R	ECORDED	YTD TOTAL DOLLAR VOLUME				
DISTRICT	2023	% Change	DISTRICT	2023	% Change		
KOLOA	18	-38%	KOLOA	\$19,177,000	-30%		
KAWAIHAU	16	-100%	HANALEI	\$17,037,500	-78%		
HANALEI	10	-55%	KAWAIHAU	\$9,917,750	-46%		
LIHUE	6	-57%	LIHUE	\$2,894,900	-60%		
WAIMEA	1	-86%	WAIMEA	\$776,000	-85%		
TOTAL	51	-47%	TOTAL	\$49,803,150	-63%		

KAUAI REAL ESTATE REPORT



KAUAI JANUARY 23

JANUARY 2023 YTD VS. JANUARY 2022 YTD

KAUAI YEAR-OVER-YEAR 51

TOTAL NUMBER OF SALES

2023

97

-47%

TOTAL NUMBER OF SALES

2022

\$809,500 **MEDIAN PRICE HOME** 14%

\$764,950

MEDIAN PRICE CONDO

56%

3%

\$702,500

MEDIAN PRICE LAND

\$134,093,237

-63%

TOTAL DOLLAR VOLUME

\$49,803,150

TOTAL DOLLAR VOLUME

2022

2023

RESIDENTIAL	Number of Sales		Median Sales Price			Total Dollar Volume			
RESIDENTIAL	2023	2022	% Change	2023	2022	% Change	2023	2022	% Change
WAIMEA	1	6	-83%	\$776,000	\$726,250	7%	\$776,000	\$5,196,850	-85%
KOLOA	3	9	-67%	\$955,000	\$1,200,000	-20%	\$3,884,000	\$10,823,750	-64%
LIHUE	2	2	0%	\$775,000	\$777,000	0%	\$1,550,000	\$1,554,000	0%
KAWAIHAU	6	18	-67%	\$661,500	\$817,000	-19%	\$3,940,000	\$15,877,000	-75%
HANALEI	4	17	-76%	\$2,185,000	\$2,300,000	-5%	\$9,120,000	\$66,651,449	-86%
TOTAL	16	52	-69%	\$809,500	\$945,000	-14%	\$19,270,000	\$100,103,049	-81%

CONDOMINIUM	Number of Sales		Median Sales Price		Total Dollar Volume				
	2023	2022	% Change	2023	2022	% Change	2023	2022	% Change
WAIMEA	-	-	-	-	-	-	-	-	_
KOLOA	10	6	67%	\$1,175,000	\$522,000	125%	\$11,579,000	\$3,639,000	218%
LIHUE	4	11	-64%	\$280,000	\$475,000	-41%	\$1,344,900	\$5,313,000	-75%
KAWAIHAU	6	6	0%	\$594,500	\$339,000	75%	\$3,571,950	\$2,287,800	56%
HANALEI	5	3	67%	\$1,310,000	\$890,000	47%	\$6,617,500	\$2,670,888	148%
TOTAL	25	26	-4%	\$764,950	\$490,000	56%	\$23,113,350	\$13,910,688	66%

VACANT LAND	N	lumber o	f Sales	Me	dian Sales P	rice	Tot	al Dollar Vol	ume
VACANT LAND	2023	2022	% Change	2023	2022	% Change	2023	2022	% Change
WAIMEA	0	1	-100%	\$0	\$152,000	-100%	\$0	\$152,000	-100%
KOLOA	5	14	-64%	\$725,000	\$737,250	-2%	\$3,714,000	\$12,763,500	-71%
LIHUE	0	1	-100%	\$0	\$385,000	-100%	\$0	\$385,000	-100%
KAWAIHAU	4	1	300%	\$677,500	\$329,000	106%	\$2,405,800	\$329,000	631%
HANALEI	1	2	-50%	\$1,300,000	\$3,225,000	-60%	\$1,300,000	\$6,450,000	-80%
TOTAL	10	19	-47%	\$702,500	\$724,500	-3%	\$7,419,800	\$20,079,500	-63%

KAUAI REAL ESTATE REPORT



KAUAI JANUARY 2022 YTD JANUARY 2023 YTD VS. JANUARY 2022 YTD

HANALEI						
HOMES						
Number of Sales	4	-76%				
Total Dollar Transactions	\$9,120,000	-86%				
CONDOS						
Number of Sales	5	67%				
Total Dollar Transactions	\$6,617,500	148%				
LAND						
Number of Sales	1	-50%				
Total Dollar Transactions	\$1,300,000	-80%				

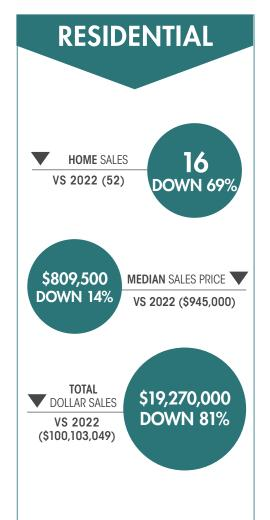
KAW	AIHAU	
HOMES		
Number of Sales	6	-67%
Total Dollar Transactions	\$3,940,000	-75%
CONDOS		
Number of Sales	6	0%
Total Dollar Transactions	\$3,571,950	56%
LAND		
Number of Sales	4	300%
Total Dollar Transactions	\$2,405,800	631%

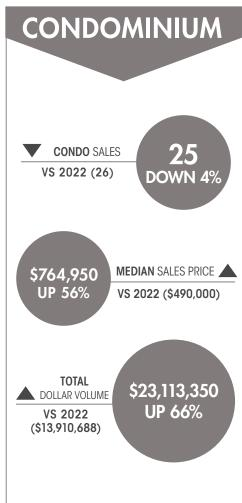
WAIMEA							
HOMES							
Number of Sales	1	-83%					
Total Dollar Transactions	\$776,000	-85%					
CONDOS							
Number of Sales	-	- /					
Total Dollar Transactions		-/					
LAND							
Number of Sales	0	-100%					
Total Dollar Transactions	\$0	-100%					

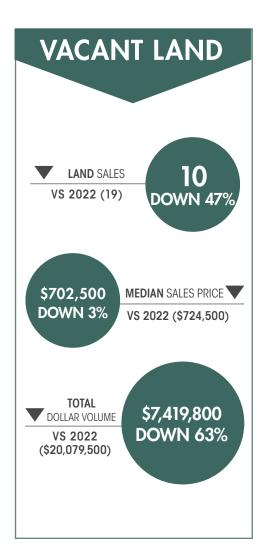
LIHUE								
2	0%							
\$1,550,000	0%							
4	-64%							
\$1,344,900	-75%							
0	-100%							
\$0	-100%							
	2 \$1,550,000 4 \$1,344,900							

KOLOA							
HOMES	\rangle	\rangle					
Number of Sales	3	-67%					
Total Dollar Transactions	\$3,884,000	-64%					
CONDOS							
Number of Sales	10	67%					
Total Dollar Transactions	\$11,579,000	218%					
LAND							
Number of Sales	5	-64%					
Total Dollar Transactions	\$3,714,000	-71%					

KAUAI REAL ESTATE REPORT Fidelity National Title & ESCROW OF HAWAII











Conveyance Tax Law

STATE OF HAWAII

The tax imposed by section 247-1 shall be based on the actual and full consideration (whether cash or otherwise, including any promise, act, forbearance, property interest, value, gain, advantage, benefit, or profit), paid or to be paid for all transfers or conveyance of realty or any interest therein, that shall include any liens or encumbrances thereon at the time of sale, lease, sublease, assignment, transfer, or conveyance, and shall be at the following rates:

BASIS AND RATE OF CONVEYANCE TAX							
CONSIDER	ATION PAID	Scale #1: Applies to all transfers or conveyance	Scale #2: Applies to sales of condominium or				
At Least	But Less Than	of realty or any interest therein, except for a sale of a condominium or single family residence where the purchaser is eligible for the county homeowners' exemption.	single family residence where the purchaser is not eligible for the county homeowner's exemption.				
		(increments of \$100 of sale price will be added proportionately to tax)	(increments of \$100 of sale price will be added proportionately to tax)				
\$0	\$600,000	10¢	15¢				
\$600,000	\$1 Million	20¢	25¢				
\$1 Million	\$2 Million	30¢	40¢				
\$2 Million	\$4 Million	50¢	60¢				
\$4 Million	\$6 Million	70¢	85¢				
\$6 million	\$10 million	90¢	\$1.10				
\$10 Million	and Above	\$1.00	\$1.25				

This information is presented for informational purposes only and is deemed reliable but is not guaranteed.



Buyer & Seller Portions

of Closing Costs

The standard purchase contract in Hawaii specifies closing costs split between Buyers & Sellers. The following is a list of customary closing costs and is NOT intended to be all-inclusive.

CLOSING COSTS	BUYER	SELLER
FIDELITY NATIONAL TITLE FEES:		
Standard Coverage for Title Insurance Premium*	40%	60%
Additional Premium for any Extended Coverage Policy (including ALTA Homeowners Policy and/or Lender's Policy)	х	
Lien Report* if applicable	Х	
Financing Statement*, if applicable	X	
Escrow Fees*	X	Х
THIRD PARTY FEES:		
Cost of Drafting Mortgage and Note or Agreement of Sale	X	
Cost of Drafting Conveyance Documents & Bills of Sale		X
Cost of Obtaining Buyer's Consents	Х	
Cost of Obtaining Seller's Consents (e.g., Lessor's Consent)		Х
Buyers Notary Fees, if applicable	Х	
Seller's Notary Fees, if applicable		Х
Recording Fees except Documents to Clear Seller's Title (e.g., Deed, Encroachment Agreements)	50%	50%
Recording Fees to Clear Seller's Title (e.g. Mortgage Release)		Х
Required Staking or Survey		Х
Homeowner's Condominium Documents, if applicable		Х
Condominium and Association Ownership Transfer Fees	Х	
FHA or VA Discount Points and any Mortgage Fees	Х	
FHA or VA Mandatory Closing Fees		Х
Conveyance Tax		Х
FIRPTA (Federal Withholding, if applicable)		Х
HARPTA (State Withholding, if applicable)		Х

NOTE: *General excise tax (GET) will be charged on the fee

This information is presented for informational purposes only and is deemed reliable but is not guaranteed. It is not our intention to provide any legal financial or business advice. For specific information, please consult a qualified advisor.

HARPTA - Hawaii Real Property Tax Act

The Hawaii Real Property Tax Act (HARPTA) requires the buyer who purchases real property from a non-resident of Hawaii to withhold **7.25%** of the amount realized (generally the sales price) and remit it to the Department of Taxation within 20 days of closing unless an exemption applies.

The 7.25% withholding represents an estimate of the Hawaii capital gains tax that may be owed by the non-resident when selling real property in Hawaii.

The standard Hawaii Association of Realtors Purchase Contract provides that escrow is to withhold and remit the HARPTA amount to the Department of Taxation unless the seller provides the buyer with a certificate of exemption or waiver from HARPTA.

It is the seller's burden to prove that an exemption / waiver applies and for the buyer to acknowledge and approve the seller's exemption / waiver prior to closing. Under Hawaii law, it is the buyer's responsibility to determine if the seller is a non-resident of Hawaii and that the proper withholding amount is remitted to the Department of Taxation on a timely basis.

FIRPTA - Foreign Investment Real Property Tax Act

The Foreign Investment in Real Property Tax Act (FIRPTA) requires the buyer who purchases real property from a foreign seller to withhold **10% or 15%** of the amount realized (generally the sales price) and remit it to the IRS within 20 days of closing unless an exemption applies. The withholding percentage will depend upon the sales price and whether the buyer or buyer's family member intends to use the real property as a residence.*

The withholding percentage represents an estimate of the federal capital gains tax that may be owed by the foreign seller when selling real property in the United States.

The standard Hawaii Association of REALTORS® Purchase Contract provides that escrow is to withhold and remit the FIRPTA amount to the IRS unless the seller provides the buyer with a certificate of exemption or waiver from HARPTA.

It is the seller's burden to prove that an exemption / waiver applies and for the buyer to acknowledge and approve the seller's exemption / waiver prior to closing. Under federal law, it is the buyer's responsibility to determine if the seller is a foreigner subject to FIRPTA withholding and that the proper withholding amount is remitted to the IRS on a timely basis.

^{*}Buyer or member of buyer's family must have definite plans to reside in the property for at least 50% of the number of days the property is used by any person during each of the first two 12-month periods following the date of transfer.

STATE OF HAWAII | ALL COUNTIES

REAL PROPERTY TAX

FISCAL YEAR JULY 1, 2022 TO JUNE 30, 2023

Honolulu, Oahu County

CLASS	Taxable Building per/\$1,000
Agricultural	\$5.70
Bed and Breakfast Home	\$6.50
Commercial	\$12.40
Hotel/Resort	\$13.90
Industrial	\$12.40
Preservation	\$5.70
Public Service	\$0.00
Residential Principal Resident	\$3.50
Residential A-Tier 1* Tax rate applied to the net taxable value of the property up to \$1,000,000	\$4.50
Residential A - Tier 2* Tax rate applied to the net taxable value of the property in excess of \$1,000,000	\$10.50
Vacant Agricultural	\$8.50

REAL PROPERTY TAX DUE DATES:

Aug 20, 2022 1st half of fiscal year tax payment due

Sep 30, 2022 Deadline for filing exemption claims & ownership documents

Feb 20, 2023 2nd half of fiscal year tax payment due

For More Information, Visit:

https://hnldoc.ehawaii.gov/hnldoc/document-download?id=9995

Hawai'i County

CLASS	Tax Rate per/\$1,000
Affordable Rental Housing	\$6.15
Residential *Portion valued less than \$2 million	\$11.10
Residential *Portion valued at \$2 million and more	\$13.60
Apartment	\$11.70
Commercial	\$10.70
Industrial	\$10.70
Agricultural and Native Forest	\$9.35
Conservation	\$11.55
Hotel/Resort	\$11.55
Homeowner	\$6.15

REAL PROPERTY TAX DUE DATES:

Aug 20, 2022 1st half of fiscal year tax payment due

Dec 31, 2022 Deadline for filing exemption claims & ownership documents

Feb 20, 2023 2nd half of fiscal year tax payment due

For More Information, Visit:

https://www.hawaiipropertytax.com/tax_rates.html

Maui County

2022-2023

ur county — —	
CLASS All rates are per \$1,000 of	net taxable assessed valuation
Owner Occupied – Tier 1 up to \$1m	\$2.00
Owner Occupied – Tier 2 more than \$1,000,001 - \$3m	\$2.10
Owner Occupied – Tier 3 more than \$3m	\$2.71
Non-Owner Occupied - Tier 1 up to \$1m	\$5.85
Non-Owner Occupied - Tier 2 more than \$1,000,001 - \$	34.5m \$8.00
Non-Owner Occupied – Tier 3 more than \$4.5m	\$12.50
Apartment	\$3.50
Hotel/Resort	\$11.75
Time share	\$14.60
Agricultural	\$5.74
Short-Term Rental - Tier 1 up to \$1m	\$11.85
Short-Term Rental - Tier 2 more than \$1,000,001 - \$3m	\$11.85
Short-Term Rental - Tier 3 more than \$3m	\$11.85
Conservation	\$6.43
Commercial	\$6.05
Industrial	\$7.05
Commercial Residential	\$4.40
*Long-Term Rental – Tier 1 up to \$1m	\$3.00
*Long-Term Rental – Tier 2 more than \$1,000,001 - \$3m	\$5.00
*Long-Term Rental – Tier 3 more than \$3m	\$8.00

REAL PROPERTY TAX DUE DATES:

Aug 20, 2022 1st half of fiscal year tax payment due

Dec 31, 2022 Deadline for filing exemption claims & ownership documents

Feb 20, 2023 2nd half of fiscal year tax payment due

For More Information, Visit:

https://www.mauicounty.gov/755/Classification-for-Tax-Rate-Purposes

Kauai County

*NEW CLASSIFICATION

CLASS	Tax Rate per/\$1,000
Homestead	\$3.05
Residential	\$6.05
Vacation Rental	\$9.85
Hotel/Resort	\$10.85
Commercial	\$8.10
Industrial	\$8.10
Agricultural	\$6.75
Conservation	\$6.75
Residential Investor	\$9.40
Commercialized Home Use	\$5.05

REAL PROPERTY TAX DUE DATES:

Aug 20, 2022 1st half of fiscal year tax payment due

Sep 30, 2022 Deadline for filing exemption claims & ownership documents

Feb 20, 2023 2nd half of fiscal year tax payment due

For More Information, Visit:

https://www.kauai.gov/Government/Departments-Agencies/Finance/Real-Property/Tax-Rates

Alison Watanabe AVP, Escrow Officer (808) 319-3271 | (808) 346-3719 Alison.Watanabe@fnf.com



Tori La Polla AVP, Escrow Officer (808) 446-8907 | (808) 269-0518 Tori.LaPolla@fnf.com



Kosei Nagata AVP, Escrow Officer (808) 446-8377 | (808) 271-8796 Kosei.Nagata@fnf.com



Mercy Palmer AVP, Sales Executive (808) 280-6726 Mercy.Palmer@fnf.com



Kurt Johnson AVP, Sales Exaecutive (808) 722-1902 Kurt.Johnson@fnf.com

